


STATE TRENDS IN CHILD WELL-BEING: THE KIDS COUNT DATA BOOK

August 14, 2023



- Detailed picture of how children are faring nationally and state by state
- 16 indicators: economic well-being, education, health, family and community



www.aecf.org/resources/2023-kids-count-data-book

- Compared to last year's Data Book, eight indicators worsened, four improved and four stayed the same.
- This is the first time we have enough data to begin tracking how the pandemic affected kids and families.



ECONOMIC WELL-BEING

	UNITED STATES		
Children in poverty US 12,243,000	17 % 2019	1 7 %	= Same
Children whose parents lack secure employment us 21,143,000	26%	29%	↑ WORSE
Children living in households with a high housing cost burden US 21,857,000	30%	30%	= SAME
Teens not in school and not working US 1,234,000	6 %	7 %	↑ WORSE

EDUCATION

	UNITED STATES		
Young children (ages 3 and 4) not in school US 4,380,000	53 %	54 % 2017-21	↑ WORSE
Fourth-graders not proficient in reading US N.A.	66%	68%	↑ WORSE
Eighth-graders not proficient in math us N.A.	67%	74 %	↑ WORSE
High school students not graduating on time*	14% 2018-19	14%	= Same

^{*} State educational agencies were allowed to change requirements for a high school diploma to account for the impact of the COVID-19 pandemic, therefore caution should be used when interpreting changes between 2019–20 and prior years of data. Due to data quality concerns and late delivery of data, the national average was calculated using imputed data for Illinois and Texas.

FAMILY AND COMMUNITY

Children in single-parent families US 23,626,000	34% 2019	34% 2021	= SAME
Children in families where the household head lacks a high school diploma us 8,269,000	12%	2021	↓ BETTER
Children living in high-poverty areas	13%	8 % 2017-21	BETTER
Teen births per 1,000 us 146,973	17 2019	14 2021	BETTER

HEALTH

_	UNITED STATES		
Low birth-weight babies us 311,932	8.3%	8.5%	↑ WORSE
Children without health insurance us 4,165,000	6 %	5 %	BETTER
Child and teen deaths per 100,000 us 23,198	25 2019	30	↑ WORSE
Children and teens (ages 10 to 17) who are overweight or obese us N.A.	31 % 2018-19	33%	↑ WORSE

Child Care: A Critical System for Families and the Economy

Challenges



Important for young children and their development



Hard to access and afford



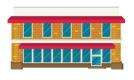
Low pay for providers and workers, leading to low capacity

Solutions

Use American Rescue Plan funds to:



Increase income limits for child care assistance




Increase payment rates for providers



Expand eligibility for subsidies



Assess and enhance quality



Developing solutions to build a brighter future for children, families and communities

www.aecf.org