# TAX INCREMENT FINANCING (TIF) IN VERMONT

October 24, 2019
NCSL Tax Evaluators Roundtable
Graham Campbell, Senior Fiscal Analyst
Vermont Legislative Joint Fiscal Office



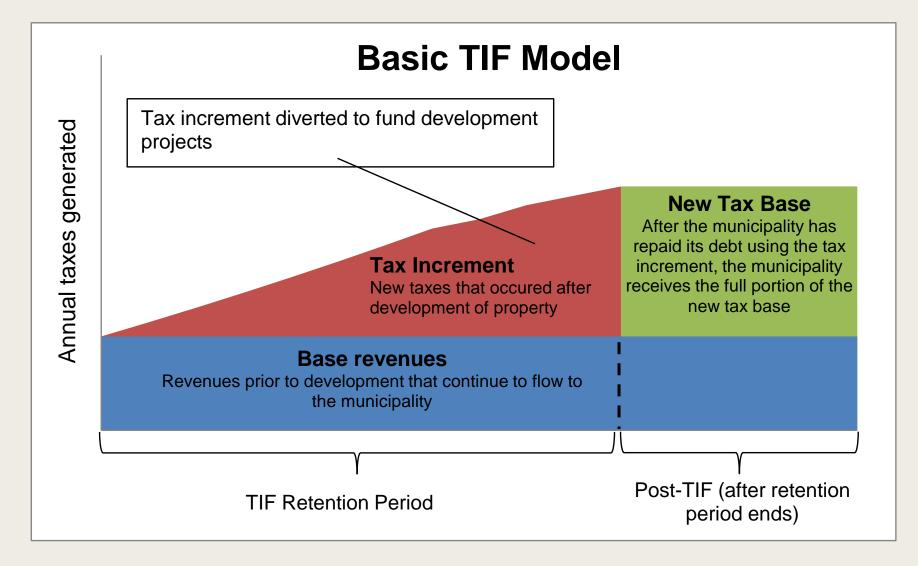
#### What is TIF?

 Used by municipalities and states to finance economic development by diverting a portion of the growth in future property tax revenues

#### Steps to a TIF:

- 1) Municipality seeks to improve a geographic area (downtown plot, blighted land, brownfield) by investing in new infrastructure (sidewalks, parking, streetlights, sewer)
- 2) These improvements stimulate private development of the area.
- 3) Municipality finances these infrastructure improvements with borrowed funds.
- 4) Municipality pays back the borrowing using a portion of the increased tax revenues as result of improvements to the area

#### What is TIF?



#### Pre-2006 Vermont TIF Landscape

- TIF authorized in statute in 1985
- Prior to 1998, TIF districts in VT were municipal constructs
  - All incremental tax revenues were municipal property taxes
  - No state involvement, other than establishing ability for towns to create
- Act 60 of 1997 established a statewide property tax
  - 3 TIF districts existed before Act 60 takes effect
  - State creates Vermont Economic Progress Council (VEPC) to evaluate TIF applications, but Legislature had to approve each one
- Now, TIF districts could capture two types of tax increment:
  - Statewide Education Property Tax
  - Municipal Property Tax

#### Post-2006 Vermont TIF Landscape

- Current Vermont landscape: Legislature takes a leading role:
  - ▶ Establishes a percentage split for incremental statewide property tax revenues
    - ▶ In 2006: 75% TIF district, 25% state
    - ▶ Post-2017: 70% TIF district, 30% state
  - Establishes location criteria: TIF must be in two of the following:
    - High density or compact area, approved downtown center, an economically distressed area
  - Establishes specific project criteria for a TIF district to be established.
  - ▶ TIF districts could not retain more than 20 years of statewide tax property tax revenue from first debt
  - ▶ Beginning 2017 (Act 69):
    - ▶ No municipality that has a TIF district is eligible for a new one
    - ▶ Municipalities must dedicate at least 85% of their municipal increment
    - Capped total TIF districts at 15 for the entire state (11 active, 4 up for grabs)

### JFO's TIF Report

- As part of Act 69 of 2017, the Legislature asked JFO to review Vermont's TIF program on the following parameters:
  - Operational: how does Vermont's TIF requirements compare to other states?
  - Fiscal: what are the State fiscal impacts of the program?
  - Economic: are there any economic benefits to using TIF?
  - Geographic: is the State using TIF as a means to bring economic development to economically-distressed areas?

### Major Findings: Operational

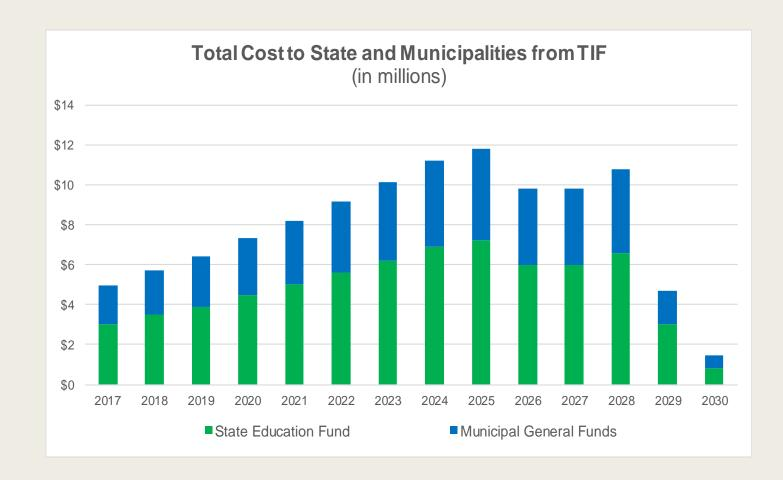
- Vermont's TIF program is relatively well-defined in statute and transparent
- ▶ Legislative action over the past three decades set limits on the potential downsides and excesses of TIF that have occurred in other states:
  - ▶ No sales, income, meals, rooms, or PILOT revenues dedicated to TIF.
  - ▶ 30% State share in incremental tax benefit means State sees some fiscal benefit immediately
  - Specific project and location criteria key gears TIF districts towards more publicly beneficial outcomes and State development objectives
  - ▶ 20 year retention period could mean more credible forecasts of TIF tax increment and quicker benefits for State

### JFO Fiscal Impact Model

- Counterfactual model with two scenarios: baseline vs. TIF
  - Baseline Scenario
    - TIF grand list grows at the 20 year average growth rate +/- 50 percentage points if inside/outside Burlington metro area
    - State/municipality receives 100% of any property tax growth
  - TIF Scenario
    - TIF district grand list grows at 6% per year for first 10 years
    - Next 10 years grow at average of the county growth rate for the past 20 years
    - New incremental property tax revenues are split between State/municipality and TIF district
- Difference is the fiscal revenue/cost

### Major Findings: Fiscal Impact

- TIF is a cost to the State and municipal general funds
  - Between 2017 and 2030:
    - \$68 million to the State
    - \$43 million to towns
- Average breakeven point for the State: greater than 50 years
- Does not account for the following sources of new revenue:
  - Sales or income taxes generated in the TIF district
  - Increased property values adjacent to the TIF district



#### Major Findings: Economic Impacts

- The extent to which TIF has and will provide the expected economic benefits to the State is unclear.
  - TIF could create indirect economic benefits
    - Denser, downtown development (Smart Growth)
    - Magnet for other types of economic development funding
  - TIF likely provides little direct economic benefits at a statewide level.
    - Demand substitution/cannibalization
    - Academic and non-academic research has found little to no economic benefit from using TIF.

## **Economic Impacts**

 Other monetary contributions (Federal grants, other loans) obfuscate the link between TIF and economic growth

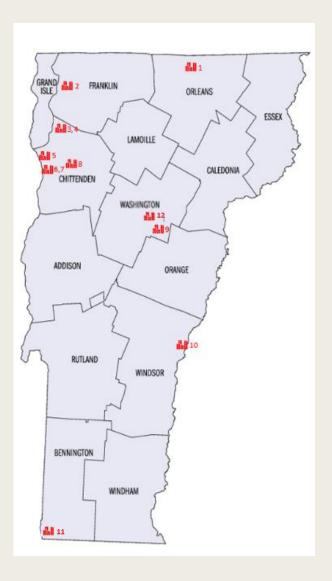
Comparisons of TIF District Revenue Sources, as of end-2016	
	Winooski
Total Revenue	\$83,275,710
of which: TIF Revenue	\$11,707,609
of which: Non-TIF Revenue	\$71,568,101
Percentage Non-TIF Revenue	85.94%
Percentage TIF Revenue	14.06%





#### Major Findings: Geographic Diversity

- Vermont's TIF statute cannot guarantee that TIF districts are geographically diverse
- Statute does not explicitly require that a TIF district be located in areas that are economically distressed
- TIF's complexity may preclude municipalities with less staff capacity and expertise
- Municipalities with faster growth are more likely to establish TIF districts
  - Chittenden County area has 6 of 11 TIF districts
- Some geographic diversity ensured as of 2017:
  - No municipality that has a TIF district will be eligible for a new one



## Lessons for Legislators and Other States

- State tax dollars in play should mean the program needs to demonstrate statewide benefits
  - Is economic development in one town coming at the expense of another?

Independent evaluation is critical

If downtown infrastructure development is the goal, is TIF the best way to do it?

## Lessons for Legislators and Other States

#### Consider potential equity issues

- TIF's net cost implies non-TIF municipalities are subsidizing TIF municipalities
- Towns with greater capacity are better equipped to use TIF

#### ■ TIF involves considerable uncertainty

- State and municipal costs are difficult to estimate
- Projections of taxable value and tax increment are equally uncertain

### Thank you

■ Full link to JFO's TIF report:

https://ljfo.vermont.gov/assets/docs/reports/79f1f110da/Final-TIF-Report-January-24-2018.pdf

- Vermont Economic Progress Council, TIF:
  <a href="https://accd.vermont.gov/community-development/funding-incentives/tif">https://accd.vermont.gov/community-development/funding-incentives/tif</a>
- Contact info
  - Graham Campbell, gcampbell@leg.state.vt.us